


Rockhurst University Baseball

Loyola Park Baseball Field March 28 & 29





Quincy Hawks

Saturday 1 PM — 9 innings 4 PM — 7 innings





Rockhurst Hawks

Sunday 12 PM — 7 Innings 3 PM — 9 Innings



The R Club

ROCKHURST UNIVERSITY



R Club is the official booster club of Rockhurst University. This essential group offers an opportunity for you to directly enhance the athletic programs at RU.

Your membership provides support for student-athletes within our 14 varsity programs as they strive for excellence in the classroom and in competition. This is also a critical element in improving the athletic experience for current students, alumni and fans.

Membership Benefits

Becoming a founding R Club member with a minimum contribution of \$100.

Members who join by June 30, 2015, will receive a custom R Club license plate frame, as well as their name on a special recognition plaque to be displayed in the Convocation Center.

Come by the Rockhurst Athletics Office and pick up R Club Brochure on the first floor of the Convocation Center Monday through Friday, between 8 a.m. and 4:30 p.m.

You can also fill out our online registration form by going to our website at www.rockhursthawks.com. Scroll over the "Support The Hawks" tab and click on "Join The R Club."







Rockhurst Baseball



Entering the Series

Rockhurst 11-9 Overall, 4-4 GLVC

The Hawks enter the weekend series coming off a 13-2 loss to MIAA opponent Missouri Western. Rockhurst had twenty-six players participate in the game and seven were pitchers sent to the mound to get work in.

Last weekend, the Hawks traveled to Kenosha, Wis., where they took on GLVC rival UW-Parkside. They were able to sweep the Rangers in day one action, but could not get any offense going in day two in 35 degree weather. Sophomore shortstop Brett Marr and Caleb Baker led Rockhurst going 6-14 and 6-15 respectively. Both players led the team in batting average and are hitting above .400 on the season.

Right handed pitchers Joe Huber and Michael Lydon-Lorson both earned wins against the Rangers. Huber was able to go the distance and recorded his fourth complete game win. He gave up nine hits, but was able to bear down with runners in scoring position to hold UW-Parkside to three runs winning the ball game 5-3. Huber struck out seven and walked two on the day.

Lydon-Lorson earned his fourth win on the season in a close game for the Hawks. He went 5.2 innings, giving up five runs on six hits, striking out four and walking three. Rockhurst won game two 7-5. **Probable Starters:**

Joe Huber, Michael Lydon-Lorson, Grant Otte and Alex Merithew

Quincy 11-6 Overall, 7-1 GLVC

The Hawks enter the weekend series coming off a 4-3 extra inning loss to MIAA opponent Northwest Missouri. Quincy out-hit and out-fielded the Bearcats recording one more hit and one error while Northwest committed three.

Last weekend, the Hawks hosted GLVC rival Bellarmine and swept all four games with scores of 4-1, 2-1, 4-0, and 10-6. Sophomore utility player David Jacob and redshirt sophomore pitcher Mark Niebrugge led Quincy as both players earned GLVC honors. Niebrugge was named Pitcher of the Week while Jacob was named Player of the Week.

2015 Rockhurst Baseball Schedule

Date	Opponent	Time/Result
2/25	@Washburn	L, 7-9
2/27	Illinois Springfield	W, 5-2
2/28	Tiffin	L, 1-3
2/28	Illinois Springfield	L, 5-8
3/1	Tiffin	W, 9-3
3/1	Illinois Springfield	W, 11-1
3/4	Pittsburg State	Postponed
3/6	Bemidji State	W, 14-3; W, 8-5
3/7	Bemidji State	W, 5-1; L, 3-5
3/10	Washburn	Postponed
3/11	@Pittsburg State	W, 12-5
3/14	@Indianapolis*	L, 1-8; W, 10-1
3/15	@Indianapolis*	W, 4-1; L, 3-6
3/20	@Wisconsin Parkside *	
3/21	@Wisconsin Parkside *	
3/24	Missouri Western	L, 2-13
3/28	Quincy*	12 PM
3/29	Quincy*	12 PM
4/1	William Jewell*	3 PM
4/3	@Truman State*	12 PM
4/4	<pre>@Truman State*</pre>	12 PM
4/7	@Lincoln	1 PM
4/8	Pittsburg State	6 PM
4/11	@Maryville*	12 PM
4/12	@Maryville*	12 PM
4/14	@William Jewell*	12 PM
4/15	@Saint Louis	6 PM
4/18	Missouri-St. Louis*	12 PM
4/19	Missouri-St. Louis*	12 PM
4/21	@Central Missouri	6 PM
4/25	@Drury*	12 PM
4/26	@Drury*	12 PM
5/2	Missouri S&T*	12 PM
5/3	Missouri S&T*	12 PM

All times are central and subject to change * Great Lakes Valley Conference game

Probable Starters:

Graham Spraker, Jake Peterson, Jason O'Brien and Mark Niebrugge



Rockhurst Baseball

Getting to know Shortstop Brett Marr



By: Josh Baker

I got a chance to sit down with Brett Marr and pick his mind. Here is some of his thoughts on the 2014 season, 2015 season so far and the future to come.

What drove your decision to come to Rockhurst?

Marr: The past success of Rockhurst baseball really interested me in coming here and the fact that Coach Burns told me that he has only had six shortstops for him in all of his years at Rockhurst. Becoming the seventh made Rockhurst seem like a good fit for me and I was excited for the opportunity.

Since you entered Rockhurst your freshman year, you have started every single game for the Hawks (64). Is that something you take pride in?

Marr: Definitely, I love playing baseball and when looking for a college I wanted a place where I could play everyday and be a four-year starter because that is what would make the experience the most enjoyable for me. times you played through an injury?

Marr: Yes, last year against Drury I got hit in the elbow and it swelled up pretty good limiting movement. I put a compression sleeve on the elbow and bought an Evoshield elbow guard and was good to go.

You had a very successful freshman season batting .308 scoring 26 runs and collecting 25 RBI. What did you take away from you're fresh-




man year?

Marr: First of all, the toll a college season takes on the body and mentally as compared to seasons before. So I had to learn how to recover and take care of myself in between games. Second, the speed of the game picks up a lot in college and playing at this new level and speed

has made the game more fun. It has created even more of a passion for me.

After Rockhurst's down 2014 year, the Hawks are 11-6 overall and have a 4-2 GLVC record. What are the expectations as we continue forward through the 2015 campaign?

Marr: The team goals for this year are to finish above .500 and return to the conference tournament, and then hopefully make some noise



Were there any

Rockhurst Baseball



up in Indianapolis. We need to build off the momen-

tum from this start and carry it over into GLVC play as each conference game means so much and all teams are real competitive.

You're currently hitting .500 on the year and had one of Rockhurst best series performances ever going 12-for-17 with six RBI. What do you attribute your success to?

Marr: A lot of hard work and a little bit of luck. This summer I got to face the best pitchers I have ever faced on an every night basis in the Prospect League. This really helped me as a hitter, technique-wise, and from a mental approach. Additionally, I spent a lot of time in the cage this winter and received some little tips that made the difference.

What was the most important thing to you throughout the offseason and summer?


Marr: This summer taught me how to be mentally ready night in and night out and to elevate my game to the next level. One of the most important aspects is to continue to slow the game down as the pace speeds up. Playing in Hannibal really provided a minor league experience playing at least six days a week. It was a physical and mental grind at times, but I learned from it and it will help me during the weekend series in the GLVC. This



offseason helped me transition from a freshman to an experienced starter and use my experiences from last year and the summer.

So far this season, you've made countless "Top Gem" plays at shortstop. Any secrets you can share?

Marr: Be nice to your glove and it'll be nice to you, ha ha. But by scouting the opponents before the game, I have a general idea of tendencies



and have a good idea of where the

ball might go. Plus, it is the shortstop's job to make a "Top Gem" so I have to make the play for the team.

Who was your sports idol growing up?

Marr: Derek Jeter. It is going to be rough not being able to watch him this year. But, how he held himself and went about the game is

exactly the approach I take when I play.

What is your favorite baseball memory?

Marr: It's probably a tie. One game I stole home to tie the game in the seventh or eighth inning. Then I hit a walk off in the tenth. The other is pitching three innings to close out a sectional playoff victory. Both were memorable, but I am hoping we do something here at the Rock that tops both.

What are your goals for college baseball and beyond?

Marr: For college I came here with full belief and still believe that we will win a GLVC conference title and be very competitive in a regional. A trip to Cary, N.C., would be an amazing way to top it all off. I still dream about playing in the Major Leagues and I am definitely working for that and becoming the best player I can be.



Quincy Hawks Roster

NO.	NAME	POS	HT	WT	B/T	YR	HOMETOWN
1	Brett Toussaint	OF	5-9	160	R-R	Jr.	Johnsburg, Ill.
2	Brynn Martinez	SS	5-10	165	S-R	Fr.	Southwest Ranches, Fla.
3	Kory Wisdom	2B	5-10	160	L-R	R-Sr.	Eureka, Mo.
4	Teddy Rule	RHP	6-0	180	R-R	R-Jr.	St. Louis, Mo.
5	Zach Knese	OF	6-0	185	L-L	Sr.	St. Louis, Mo.
6	Matt Marek	1B	6-3	220	L-L	Jr.	Coral Springs, Fla.
7	Dominic Miles	OF/C	6-2	190	L-R	So.	Quincy, Ill.
8	Justin Blechle	OF	5-10	180	L-R	Jr.	Wentzville, Mo.
9	David Jacob	UT	6-5	200	L-R	So.	Springfield, Ill.
10	Mark Niebrugge	RHP	6-3	180	R-R	R-So.	Effingham, Ill.
11	Gordon Gundaker	С	5-10	175	R-R	Sr.	St. Charles, Mo.
14	Ryan Snyder	С	6-3	200	R-R	Jr.	St. Louis, Mo.
15	Braden Shull	LHP	6-6	215	R-L	Fr.	Pella, Iowa
17	Chris Ward	3B	6-3	175	R-R	So.	Carmel, Ind.
18	Nick Stroud	RHP	6-5	220	R-R	R-So.	Dalton City, Ill.
20	Alexis Pena	RHP	6-1	180	R-R	R-Jr.	Miami, Fla.
21	Oswald Silvestre	RHP	5-10	195	R-R	Sr.	Miami, Fla.
22	Cole Crawford	RHP	6-5	205	R-R	So.	Wilton, Iowa
24	Tommy Hager	OF/LHP	6-0	185	L-L	Jr.	O'Fallon, Mo.
25	Matt Hilmes	1B/OF	6-4	180	L-L	Fr.	Carlyle, Ill.
27	Brandon Ley	RHP	6-0	175	R-R	R-Jr.	Quincy, Ill.
28	Jake Wehde	RHP	6-2	235	R-R	Jr.	St. Paul, Mo.
29	Jason O'Brien	LHP	6-1	195	L-L	Sr.	Emden, Ill.
30	Graham Spraker	RHP	6-4	185	R-R	So.	Tuscon, Ariz.
31	Brendan Niggemeier	RHP	6-3	175	R-R	Fr.	Wentzville, Mo.
32	Jake Peterson	LHP	6-4	202	L-L	R-Jr.	Eau Claire, Wis.
34	Troy Wehde	С	6-4	200	L-R	Fr.	St. Charles, Mo.
35	Peter Cunningham	3B	6-3	220	R-R	R-Sr.	Peoria, Ill.
36	Shaun Troy	LHP	6-6	170	L-L	So.	Tujunga, Cal.
37	Michael Patterson	RHP	5-8	170	R-R	Jr.	St. Louis, Mo.
38	Daniel Schnicker	RHP	6-0	170	R-R	So.	Wildwood, Mo.
39	Justin Groennert	RHP	6-2	200	R-R	Jr.	Trenton, Ill.
41	Daniel Gallanis	RHP	5-11	201	R-R	Jr.	Carol Stream, Ill.
44	Jack Gainer	1B	6-2	230	L-L	So.	Chicago, Ill.
45	JP Meyer	OF	6-1	200	R-R	Jr.	Dawson, Ill.
46	Evan Cahn	RHP	6-1	170	R-R	Sr.	St. Louis, Mo.
47	Matt Norton	LHP	6-0	195	L-L	Sr.	Foristell, Mo.
RS	Brock Best	RHP	6-3	195	R-R	Jr.	Carthage, Ill.
	Ari Harris	MIF	6-0	175	R-R	Jr.	Chicago, Ill.

Head Coach: Josh Rabe Assistant Coaches: Matt Stembridge and Kyle Trewyn Graduate Assistants: Anthony Gongaware

Rockhurst Hawks Roster

NO.	NAME	POS	HT / WT	YR	B/T	HOMETOWN / HIGH SCHOOL
1	Patrick Burns	IF/OF	5-7/165	Sr.	R/R	
2	Tim Mahoney	IF	6-0/185	Jr.		Kansas City, Kan./Bishop Miege
3	Skylar Smith	IF	5-10/160	So.	R/R	Topeka, Kan./Hayden
4	Calin McCourt	OF	5-10/165	Sr.	R/R	Shawnee, Kan./St. James Academy
5	Joe Huber	RHP	6-2/185	So.	R/R	•
6	Jake Jones	С	6-0/205	Gr.		Lake Quivira, Kan./Bishop Miege
7	Brett Marr	IF	6-2/180	So.		Warrensburg, Mo./Warrensburg
8	Kyle Downey	С	6-4/195	Jr.	R/R	Chesterfield, Mo./DeSmet Jesuit
9	Jeremy Lufft	IF	5-10/160	Fr	R/R	Blue Springs, Mo./Blue Springs
10	David Stober	OF/RHP	6-1/190	So.	R/R	Blue Springs, Mo./Blue Springs
11	Derec Olson	LHP	6-2/210	R-Jr.	L/L	Shawnee, Kan./Shawnee Mission Northwest
13	Seth Soto	IF	6-1/190	So.	R/R	Lee's Summit, Mo./Lee's Summit North
14	Dillon Youngman	С	5-11/195	Jr.	R/R	Wichita, Kan./Wichita East (Missouri Southern)
15	Dalton Thompson	С	5-10/230	R-Jr.	R/R	DeSoto, Kan./DeSoto (Neosho CC)
16	Kye Denker	IF	6-1/210	Fr.	R/R	Warrensburg, Mo./Warrensburg
17	Dylan Brauner	OF	5-10/170	So.	L/L	Jefferson City, Mo./St. Mary's
18	Michael Lydon-Lorson	RHP	6-4/220	So.	R/R	Wildwood, Mo./Eureka
19	Mitch Bartola	LHP	6-3/190	Sr.	L/L	St. Louis, Mo./St. Mary's
20	Caleb Baker	OF/RHP	6-0/190	Sr.	R/R	Gladstone, Mo./St. Pius X
22	Corbin Hare	IF	6-2/220	So.	R/R	Blue Springs, Mo./Blue Springs
23	Nick Pascuzzi	OF	6-2/170	Fr.	S/R	Overland Park, Kan./St. Thomas Aquinas
24	Zach Loeffelholz	RHP	6-4/225	Sr.	R/R	Omaha, Neb./Mount Michael Benedictine
25	Blake Petersen	IF	6-3/205	R-Jr.	R/R	Bentonville, Ark./Bentonville
26	Chase Leavy	OF	5-9/160	So.	R/R	Warrensburg, Mo./Warrensburg
28	Mark Loeffelholz	OF	6-0/165	So.	R/R	Omaha, Neb./Mount Michael Benedictine
30	Trenton Perry	RHP	6-1/200	Sr.	R/R	Clinton, Mo./Clinton
31	Matt D'Angelo	LHP	6-0/172	Sr.	R/L	Kansas City, Mo./Bishop Miege
32	Nathan Shores	RHP	5-11/190	R-Jr.	R/R	Platte Woods, Mo./Park Hill (Missouri Western)
33	Drew Blair	OF/RHP	5-9/155	So.	R/R	Lee's Summit, Mo./Lee's Summit
34	Anthony Helfrich	RHP	6-0/195	RS-Fr.	R/R	Washington, Mo./Borgia
35	Jake Goessling	RHP	6-0/180	Jr.	R/R	St. Louis, Mo./Chaminade Prep
36	Brandon Weber	OF	6-0/200	R-Jr.		Wichita, Kan./Bishop Carroll
38	Grant Eckelkamp	IF	5-9/160	So.	R/R	Marthasville, Mo./St. Francis Borgia
39	Denton McNamee	RHP	6-2/210	Jr.	R/R	Ballwin, Mo./Christian Brothers College
40	Grant Otte	LHP	6-3/205	So.	L/L	Clive, Iowa/Dowling Catholic
41	Myles Kilgore	RHP	6-8/200	Fr.	R/R	Lee's Summit, Mo./Lee's Summit North
42	Thomas Cargile	RHP	6-4/200	R-Jr.	R/R	Tulsa, Okla./Cascia Hall
43	Alex Merithew	RHP	5-11/190	So.	R/R	Independence, Mo./Fort Osage
44	Matthew Stacks	OF	6-1/215	R-Sr.	L/L	Lee's Summit, Mo./Rockhurst (Drury)
45	Nicholas Andriano	IF	6-1/200	R-Jr.	L/R	St. Joseph, Mo./Mid-Buchanan
46	PJ Seufert	RHP	6-0/210	So.	R/R	Lee's Summit, Mo./Lee's Summit North
47	Logan Baker	IF	6-2/230	Fr.	R/R	St. Joseph, Mo./St. Joseph Benton
48	Andrew Ellwanger	RHP	6-7/195	So.	R/R	Mongolia, Texas/ Mongolia
50	Jacob Dowell	OF	5-9/170	Sr.	R/R	Kansas City, Mo./Oak Park

Head Coach: Gary Burns Assistant Coaches: Mitch Nelson, Gary Haarmann, Mark Hays and Josh Dennett Graduate Assistants: Alex Seier and Ryan Porter



Quincy Statistics

Rockhurst Baseball Statistics Summary for Rockhurst (as of Mar 27, 2015 (All games)

	Record: 11-6	Hom	e: 4-1	Aw	vay: 4	-4 N	eutr	al: 3	3-1		GL			
##	Player	avg	gp-gs	ab	r	h	2b	3b	hr	rbi	bb	hbp	SO	sb-att
3	Wisdom, Kory	.435	17-17	62	23	27	3	0	0	7	11	2	7	2-2
9	Jacob, David	.385	17-17	65	12	25	4	1	4	24	6	3	11	1-1
2	Martinez, Brynn	.373	17-17	67	16	25	1	1	1	7	7	4	10	6-8
7	Miles, Dominic	.345	16-16	55	16	19	1	2	0	11	8	5	10	6-7
14	Snyder, Ryan	.304	13-13	46	4	14	3	0	0	10	4	2	12	0-0
35	Cunningham, Peter	.281	17-17	57	9	16	1	0	2	15	1	3	7	0-0
8	Blechle, Justin	.228	17-17	57	13	13	4	2	0	6	4	3	17	3-4
5	Knese, Zach	.174	7-6	23	2	4	1	0	1	2	3	0	3	0-0
11	Gundaker, Gordon	.171	12-11	35	4	6	2	0	1	5	8	1	7	2-2
45	Meyer, JP	.136	8-6	22	4	3	2	0	0	4	1	0	5	0-0
24	Hager, Tommy	.125	16-15	56	6	7	1	0	2	5	4	0	14	0-0
25	Hilmes, Matt	.500	3-1	6	1	3	0	1	0	0	0	0	2	0-1
6	Marek, Matt	.500	2-0	2	1	1	0	0	0	1	0	0	0	0-0
17	Ward, Chris	.000	1-0	2	0	0	0	0	0	0	0	0	1	0-0
	Totals	.294	17-17	555	111	163	23	7	11	97	57	23	106	20-25
	Opponents	.254	17-17	512	77	130	23	8	8	70	74	23	104	26-34

LOB - Team (134), Opp (129). DPs turned - Team (15), Opp (12). CI - Team (0), Opp (1). IBB - Team (1), Miles, D. 1. Picked off - Martinez, B. 1.

## Pla	ayer	era	w-l	app-gs	cg	sho	sv	ip	h	r	er	bb	SO	b/avg
24 Ha	iger, Tommy	1.23	0-0	6-0	0	0-0	0	7.1	3	1	1	3	7	.120
28 We	ehde, Jake	1.35	2-0	7-0	0	0-0	0	13.1	15	3	2	5	12	.300
10 Nie	ebrugge, Mark	1.42	4-0	5-1	1	1-0	0	19.0	9	3	3	8	18	.150
30 Spr	raker, Graham	1.54	2-0	4-4	2	1-0	0	23.1	17	4	4	8	14	.202
32 Pet	terson, Jake	3.75	1-2	4-4	0	0-0	0	24.0	24	13	10	9	17	.270
38 Sch	hnicker, Daniel	6.55	1-0	5-1	0	0-0	0	11.0	11	10	8	7	4	.268
29 O'H	Brien, Jason	8.71	1-1	4-3	0	0-0	0	10.1	16	10	10	6	2	.348
27 Ley	y, Brandon	9.58	0-1	5-1	0	0-0	0	10.1	17	11	11	8	9	.378
4 Ru	ile, Teddy	0.00	0-0	6-0	0	0-0	3	5.1	4	2	0	2	8	.200
47 No	orton, Matt	3.86	0-2	4-0	0	0-0	0	4.2	3	2	2	3	5	.214
46 Ca	lhn, Evan	4.50	0-0	2-0	0	0-0	0	2.0	1	1	1	1	2	.143
22 Cra	awford, Cole	9.00	0-0	3-0	0	0-0	0	2.0	2	2	2	3	2	.250
15 Shu	ull, Braden	14.55	0-0	4-3	0	0-0	0	4.1	5	9	7	11	4	.313
37 Pat	tterson, Michael	27.00	0-0	1-0	0	0-0	0	1.0	3	6	3	0	0	.429
Tot	tal	4.17	11-6	60-17	3	2	3	138.0	130	77	64	74	104	.254
Op	oponents	5.10	6-11	57-17	2	0	3	136.0	163	111	77	57	106	.294

PB - Team (2), Snyder, R. 1, Gundaker, G. 1, Opp (6). Pickoffs - Team (0), Opp (1). SBA/ATT - Snyder, R. (17-18), Gundaker, G. (9-13), Peterson, J. (6-9), Niebrugge, M (5-6), Shull, B. (5-5), Spraker, G. (3-3), Schnicker, D (2-2), Wehde, J. (2-3), Ley, B. (1-1), Norton, M. (0-1), Cahn, E. (1-1), O'Brien, J. (1-1).



Rockhurst Statistics

Rockhurst Baseball Statistics Summary for Rockhurst (as of Mar 27, 2015 (All games)

	Record: 11	-8 I	Hom	e: 0-0	Aw	vay: 3	-3 N	eutr	al: 8	8-5		GL	VC: 4	-4		
##	Player	é	avg	gp-gs	ab	r	h	2b	3b	hr	rbi	bb	hbp	SO	sb-att	
7	Marr, Brett		468	20-20	79	13	37	5	1	2	19	8	1	11	9-12	
20	Baker, Caleb		403	19-19	67	13	27	3	1	0	15	9	2	10	4-4	
4	McCourt, Calin		333	19-19	66	11	22	4	2	0	15	6	4	3	8-8	
6	Jones, Jake		314	13-11	35	7	11	1	1	0	4	6	1	3	0-2	
27	Soto, Seth		289	15-12	38	10	11	4	0	0	4	8	1	8	0-0	
26	Leavy, Chase		278	13-6	18	4	5	0	0	0	3	2	3	5	2-4	
1	Burns, Patrick		269	19-18	67	15	18	1	0	0	8	6	2	15	6-8	
9	Lufft, Jeremy		257	12-10	35	7	9	0	1	0	2	2	0	8	0-1	
10	Stober, David		238	8-6	21	3	5	0	0	0	0	3	0	4	0-0	
57	Stacks, Matt		234	19-16	64	9	15	6	0	2	13	5	0	13	1-2	
15	Thompson, Dalton		167	12-8	24	2	4	1	0	0	3	7	0	8	0-0	
25	Petersen, Blake		152	13-12	46	4	7	3	0	1	3	3	1	13	0-0	
2	Mahoney, Tim		150	10-6	20	5	3	0	1	0	1	4	0	7	0-0	
22	Hare, Corbin		120	13-8	25	2	3	3	0	0	2	3	1	6	0-0	
23	Pascuzzi, Nick		294	10-4	17	3	5	1	0	0	4	0	0	4	0-1	
17	Brauner, Dylan		231	7-2	13	3	3	2	0	0	0	0	0	1	0-0	
36	Weber, Brandon		222	6-2	9	1	2	0	0	0	0	1	0	3	1-1	
8	Downey, Kyle		000	6-1	7	0	0	0	0	0	0	0	0	3	0-0	
29	Dowell, Jacob		000	2-0	2	0	0	0	0	0	0	0	0	1	0-0	
3	Smith, Skylar		000	7-0	1	1	0	0	0	0	0	0	0	0	0-0	
54	•		000	1-0	1	0	0	0	0	0	0	0	0	0	0-0	
	Totals		285	20-20	655	113	187	34	7	5	96	73	16	126	31-43	
	Opponents		270	20-20	622	86	168	39	6	4	79	39	13	125	21-26	
LC)B - Team (161), Op	p (12	20). D	Ps turn	ed - Te	eam (1	18), C)pp (13).	IBB	- Tea	ım (2), Pete	ersen,	B. 1,	
	arr, B. 1. Picked off -															
Playe	r	era	w-l	app-g	s cg	sho	0 S	v	ip	1	1	r	er	bb	so	t
Otte,	Grant	1.80	1-1	4-1	1	0-0) ()	15.0	1	2	3	3	2	14	
Hube	r, Joe	2.38	4-1	5-4	4	0-0) ()	34.0	3	2	12	9	10	33	
۱ <i>۲</i>	1 41	2 70	2.2	()	2	0.0	1		22.1	2	0	10	10	4	21	

40	Otte, Grant	1.80	1-1	4-1	1	0-0	0	15.0	12	3	3	2	14	.218
5	Huber, Joe	2.38	4-1	5-4	4	0-0	0	34.0	32	12	9	10	33	.260
43	Merithew, Alex	2.78	2-2	6-3	2	0-0	1	32.1	29	13	10	4	21	.240
18	Lydon-Lorson, Michael	3.70	4-0	5-5	3	0-0	0	31.2	33	13	13	4	27	.275
30	Perry, Trenton	3.75	0-0	5-0	0	0-0	0	12.0	11	7	5	3	9	.239
41	Kilgore, Miles	7.56	0-2	3-3	0	0-0	0	8.1	9	9	7	7	4	.281
24	Loeffelholz, Zach	8.10	0-3	4-3	0	0-0	0	16.2	25	16	15	5	9	.368
48	Ellwanger, Andrew	0.00	0-0	1-0	0	0-0	0	1.0	2	0	0	0	0	.500
35	Goessling, Jake	0.00	0-0	1-1	0	0-0	0	1.0	0	0	0	0	1	.000
32	Shores, Nathan	2.25	0-0	3-0	0	0-0	0	4.0	1	1	1	2	1	.077
42	Cargile, Thomas	5.40	0-0	3-0	0	0-0	0	5.0	5	3	3	2	5	.250
10	Stober, David	9.00	0-0	1-0	0	0-0	0	1.0	2	1	1	0	0	.400
31	D'Angelo, Matt	27.00	0-0	1-0	0	0-0	0	1.0	3	3	3	0	0	.500
11	Olson, Derec	45.00	0-0	2-0	0	0-0	0	1.0	4	5	5	0	1	.667
	Total	4.12	11-9	44-20	10	0	1	164.0	168	86	75	39	125	.270
	Opponents	4.97	9-11	58-20	2	1	5	162.3	187	113	90	73	126	.285

PB - Team (1), Jones, J. 1, Opp (4). Pickoffs - Team (3), Jones, J. 2, Shores, N. 1, Opp (2). SBA/ATT - Jones, J. (11-15), Thompson, D. (9-9), Merithew, A. (5-5), Huber, J. (3-5), Kilgore, M. (4-4), Otte, G. (3-4), Lydon-Lorson (2-3), Cargile, T. (3-3), LoeffelholzZ (2-3), Downey, K. (2-2).



Support the Hawks

Rockhurst University is excited to offer fans several services to keep up-todate with the Hawks Athletics. Whether it's on the internet or on the go, it's never been easier to follow along and keep up to date with the Hawks.

On the Web: www.rockhursthawks.com

Find scores, press releases, rosters and stats along with all breaking news and updates.

On Twitter: www.twitter.com/ruhawks

Find breaking news and in-game updates on the athletic department's official twitter account. Also follow specific sports twitter accounts. Rockhurst Athletics - @RUHawks Rockhurst Athletics NCAA Tournament - @ROCKtheNCAA Softball - @RockUSoftball Men's Lacrosse - @RockUMensLax Men's Soccer - @RockhurstSoccer Women's Lacrosse - @RockULax Women's Soccer@RU_WomensSoccer

On Facebook: www.facebook.com/RockhurstAthletics Breaking news, game stories, pictures and upcoming promotions can all be found on the Hawks' official Facebook page.



Live Stats:



Scan this QR Code for baseball live stats on your mobile device.



Scan this QR Code for softball live stats on your mobile device.



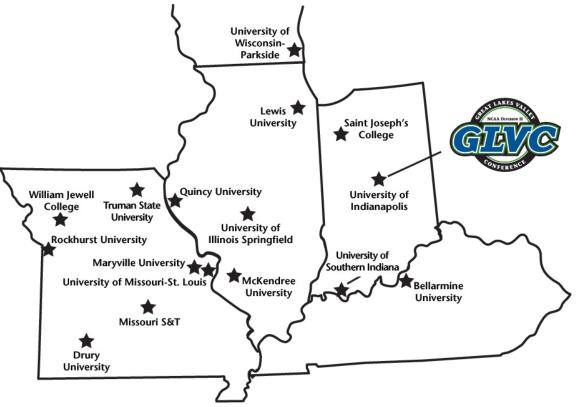
Scan this QR Code for men's lacrosse live stats on your mobile device.



Scan this QR Code for women's lacrosse live stats on your mobile device.

Live Video & Audio: Home soccer, volleyball, basketball, lacrosse, select baseball and softball games are streamed live over the internet. Tune in at rockhursthawks.com/watch.

Rockhurst Hawks Baseball



Proud members of NCAA Division II

2015 GLVC East Division Standings

	GLVC		Divisio	n	Overall							
School	Rec.	Pct.	Rec.	Pct.	Rec.	Pct.	Streak					
Indianapolis	5-3	0.625	0-0	0.000	9-9	0.500	W3					
Illinois Springfield	4-4	0.500	0-0	0.000	10-11	0.476	L1					
Bellarmine	3-5	0.375	0-0	0.000	9-9	0.500	L4					
UW-Parkside	3-5	0.375	0-0	0.000	4-7	0.364	W2					
Saint Joseph's	2-5-1	0.313	0-0	0.000	6-10-1	0.382	W1					
Lewis	2-6	0.250	0-0	0.000	6-10	0.375	L5					
Southern Indiana	2-6	0.250	0-0	0.000	5-9	0.357	W1					
McKendree	2-6	0.250	0-0	0.000	3-13	0.188	L2					
2015 GLVC West Division Standings												
	GLVC		Divisio	n	Overall							
School	Rec.	Pct.	Rec.	Pct.	Rec.	Pct.	Streak					
William Jewell	7-1	0.875	0-0	0.000	14-3	0.824	W5					
Quincy	7-1	0.875	0-0	0.000	11-6	0.647	L1					
Missouri-St. Louis	6-2	0.750	0-0	0.000	11-2	0.846	L1					
Truman State	6-2	0.750	0-0	0.000	13-4	0.765	W2					
Drury	4-3-1	0.563	0-0	0.000	8-8-1	0.500	T1					
Rockhurst	4-4	0.500	0-0	0.000	11-9	0.550	L3					
Missouri S&T	4-4	0.500	0-0	0.000	9-10	0.474	L1					
Maryville	2-6	0.250	0-0	0.000	9-12	0.429	L2					